

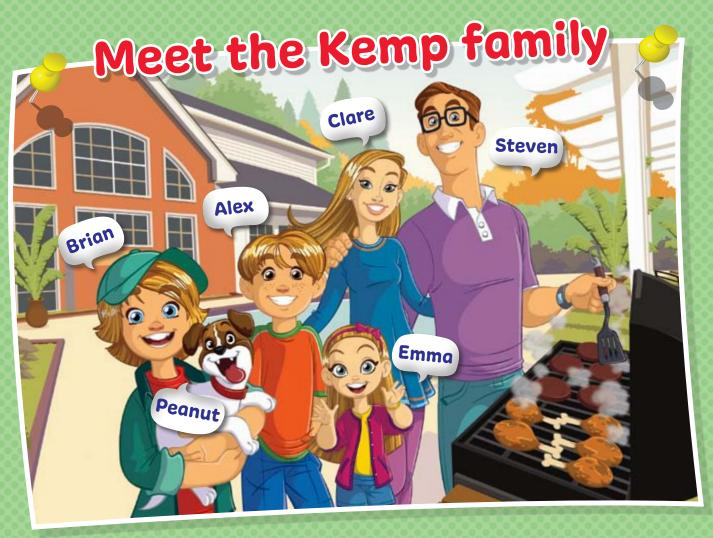


## COURSE FEATURES

- Attractive design
- Funny stories
- Catchy songs and chants
- Project portfolios
- Free downloadable teacher's resources

The Hang Out series takes students gradually from CEFR pre-A1 to B1 level.

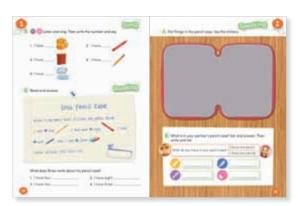








Vocabulary set 1 & core structure



Song, reading, and speaking



Vocabulary set 2 & expansion structure



Linked-content reading



Comprehension, phonics, and writing

# Unit Overview

## Workbook







Additional practice with vocabulary set 1 & core structure



Additional practice through listening and writing activities



Additional practice with vocabulary set 2 & expansion structure



Listening activities using a parallel passage

**Phonics** 

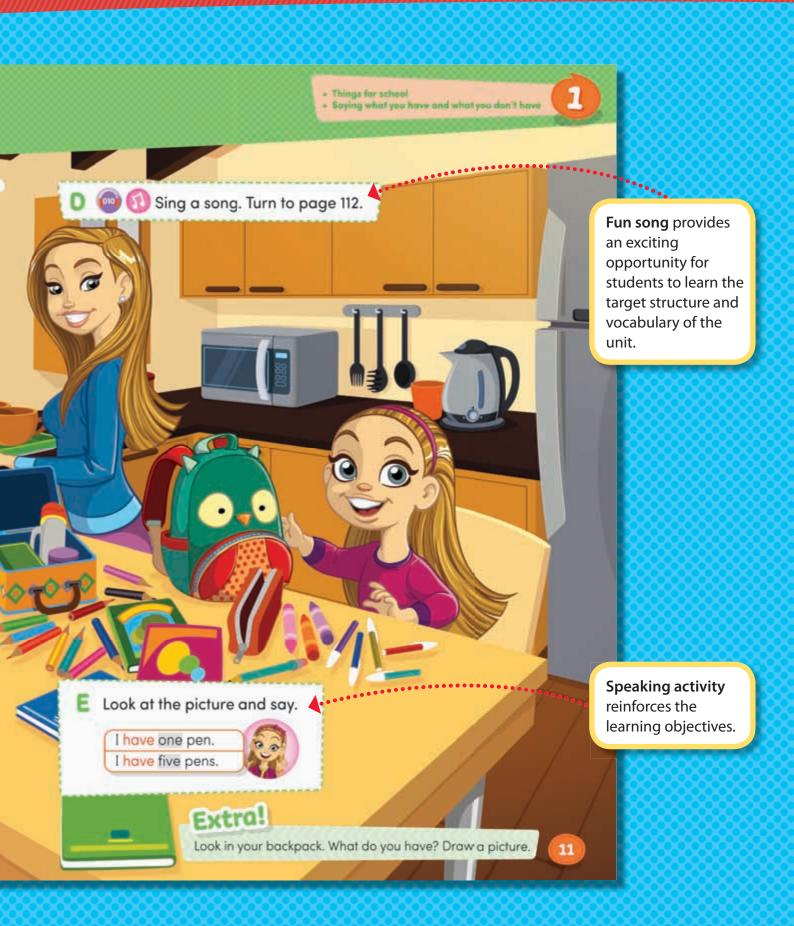


Portfolio page



Check up







Son

Review song allows students to produce the learned vocabulary and structure and is followed up with a comprehension

activity.

Listen and sing. Then write the number and say.



2. I have \_





4. I have \_

I have \_\_



Read and answer.



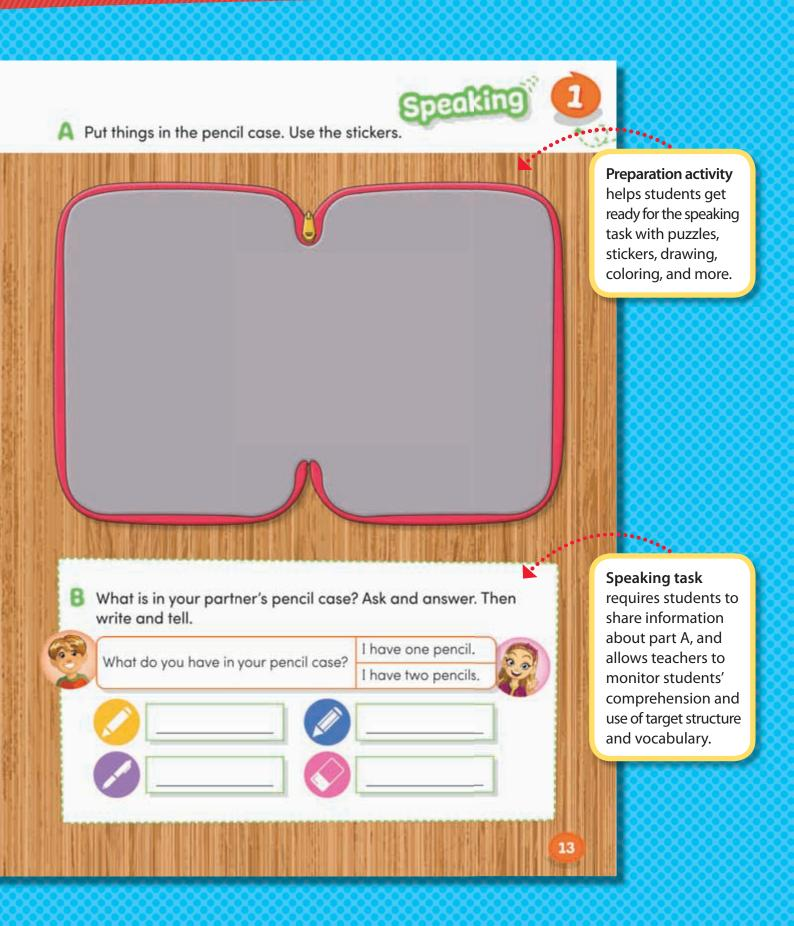
**Short reading** presents the structure and vocabulary in a new context.

Lost Pencil Case Where is my pencil case? It's blue and yellow. Inside, I have 1 four . I also have 2 eight 1 two / . And I have 4 three . Please call Brian, (555) 552-4425.

Comprehension **activity** strengthens and confirms the students' understanding of the new vocabulary and structure.

What does Brian write about his pencil case?

- 1. I have four \_\_\_\_\_\_. 2. I have eight \_\_\_\_\_\_.
- 3. I have two \_\_\_\_\_\_
- 4. I have three \_\_\_\_\_





Listen and repeat.

Comic-book style story lets students follow the main characters in amusing situations.





**Natural language** and situations introduce the unit's secondary vocabulary set and structure.



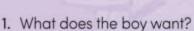




- Role-play the story.
- Read the story again. Then answer.

Comprehension activity checks students' understanding of the story and focuses on the key vocabulary and structure.

14







a glue stick

a lunchbox

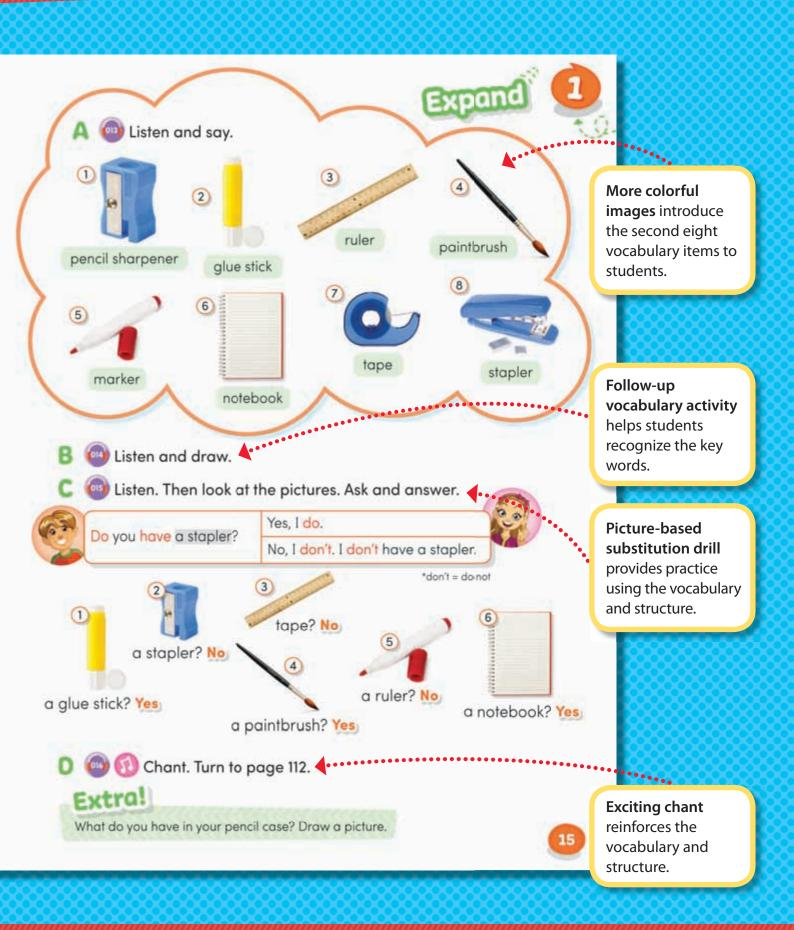




2. What does the teacher want?

a pen

a glue stick





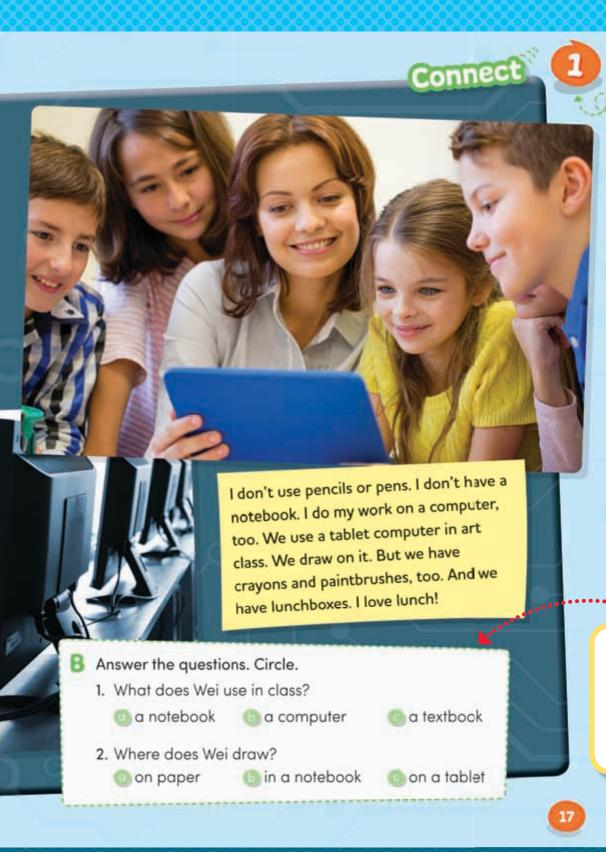
Students of the Future

Reading passage connects the unit theme, vocabulary, and structures with an interesting topic. Cross-curricular learning (CLIL) and intercultural learning content are featured with a magazine-style presentation.

My name is Wei. I go to a special school. I don't have a textbook. I use a computer instead. We read on the computer. We also watch videos.

Big, colorful images aid comprehension and provide opportunities for expansion activities.





Comprehension activity checks students' understanding and reinforces new vocabulary.



Listen and circle. Then answer the questions.

Linked-skills activity incorporates listening and reading; students listen and determine whether statements are correct or incorrect.



The students have / don't have lunchboxes.

Is she right?

No

Is he right?

Yes

No



Is she right?

No



Is he right?

Yes

No

What does Wei have in his classroom? Circle and say.

**Summary activity** checks the students comprehension of the reading passage and provides the basis for an overall summary of the content.

















Writing



A Look in your backpack. Fill in the chart.

	How many?	What do you have?
I have _	two rulers	I have two rulers
I have _		
I have _		
I have _		

Writing graphic organizer provides a framework for a short writing project. Students can plan their project with teacher assistance and complete it on the portfolio worksheet in the Workbook.

19



## School Things

Trace the words. Then match.

Picture-based vocabulary activity reviews the unit vocabulary while consolidating writing skills.



pencil case

per

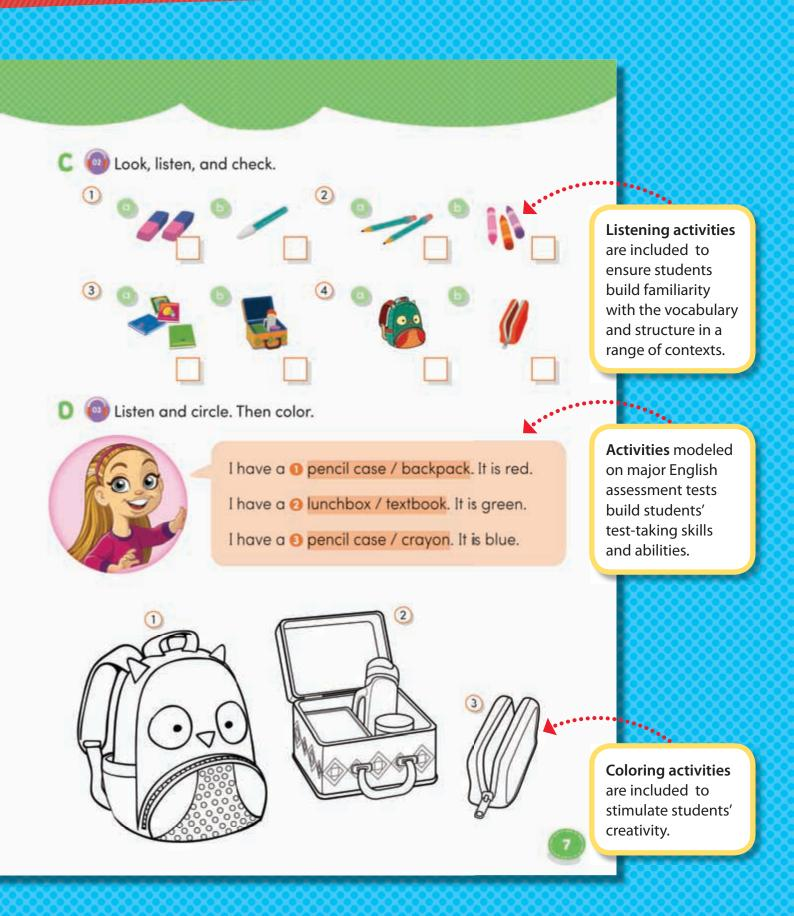
eraser

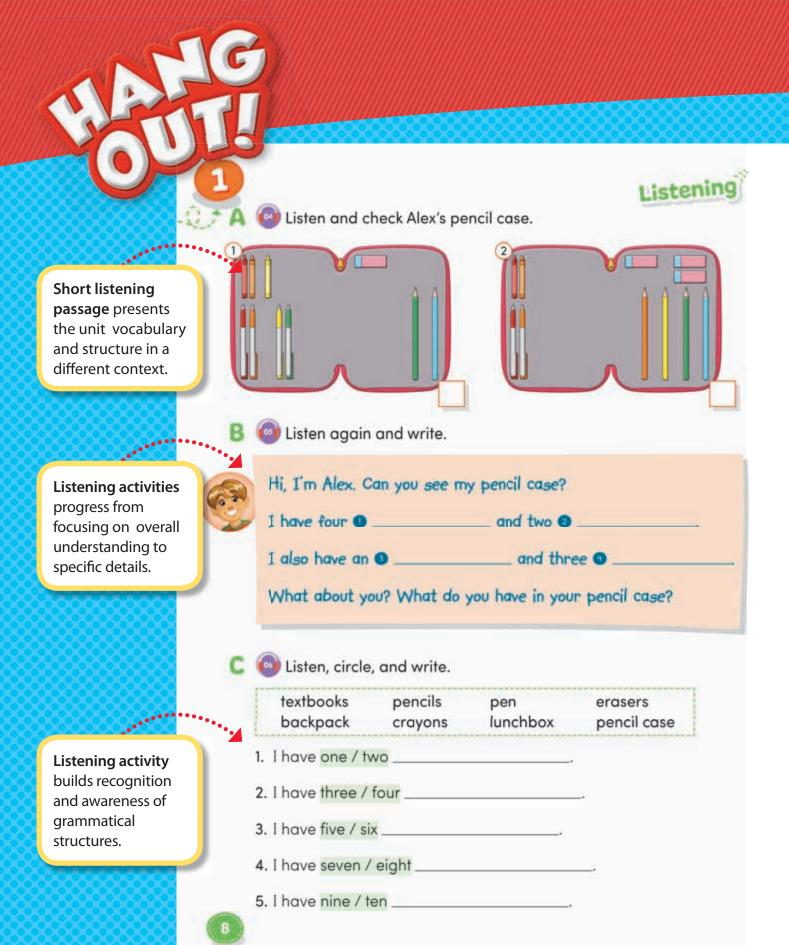
<u>o</u> unchbox

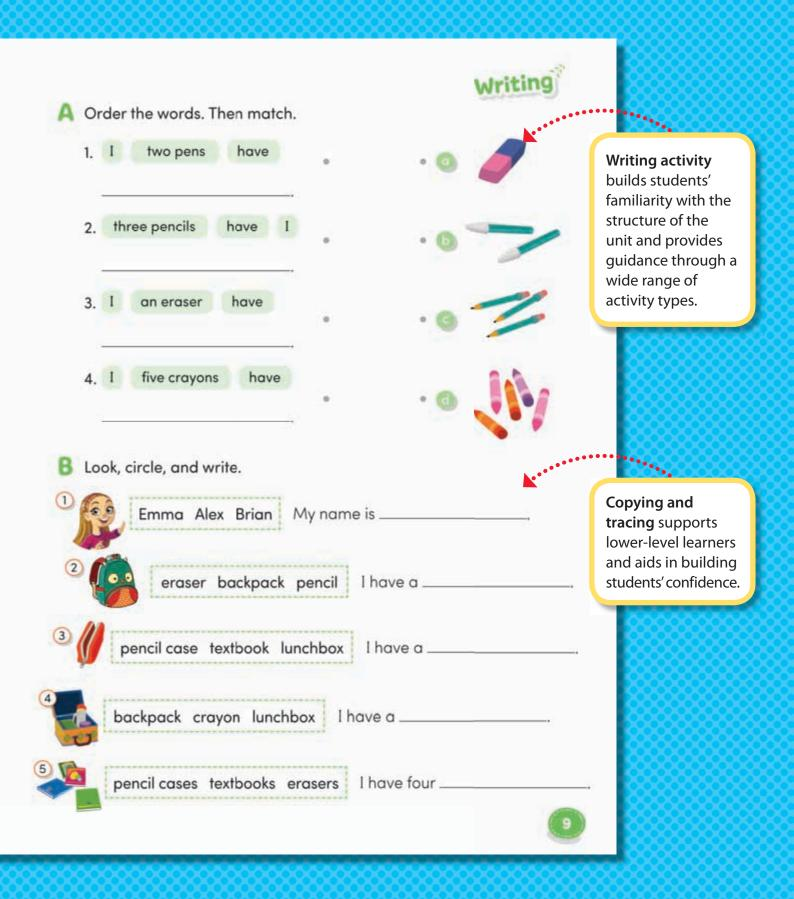
Look at the picture. Write the number and circle the correct word.

- 1. \_\_\_\_eraser / erasers
- 3. \_\_\_\_ crayon / crayons
- 5. \_\_\_\_ pencil case / pencil cases
- 7. \_\_\_\_ textbook / textbooks
- 2. \_\_\_\_ pen / pens
- 4. \_\_\_\_ backpack / backpacks
- 6. \_\_\_\_lunchbox / lunchboxes
- 8. \_\_\_\_ pencil / pencils

Awareness-building activity reinforces the key structure.







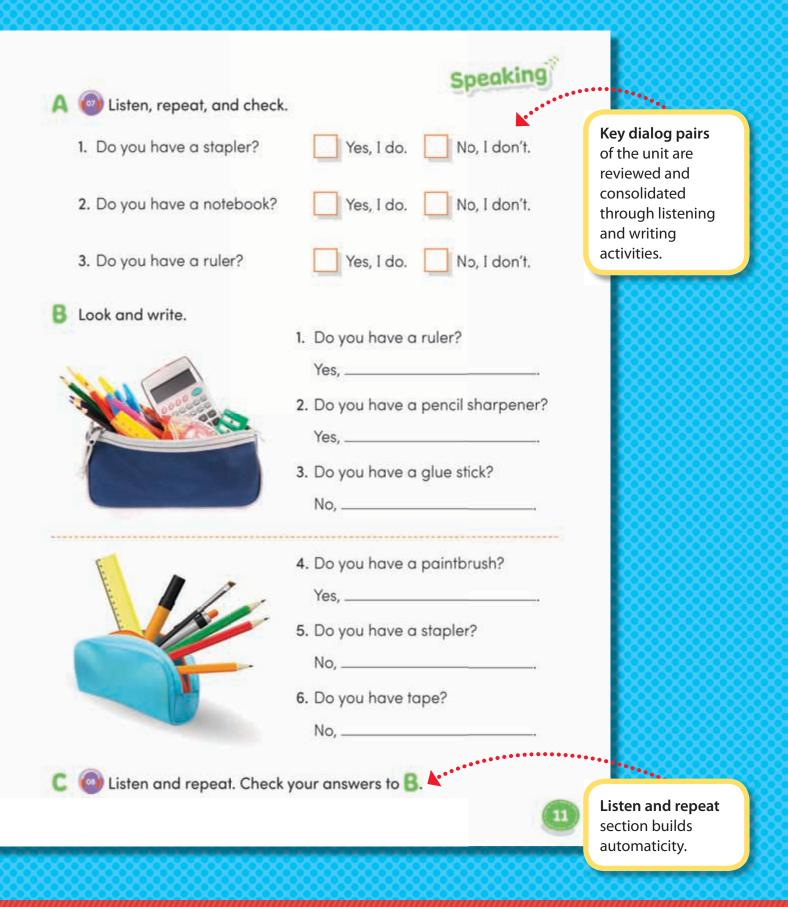


Vocabulary

Look at the pictures. Find and circle the words.

Fun games, such as word puzzles, word searches, and crosswords, help students to reinforce their new vocabulary.





# APAG VOUTING

Students of the Future

Connect

Listening passage mirrors and expands on the content in the Connect reading section of the Student Book.



Easy-to-understand activities assess students' understanding of the overall meaning and details in the listening passage.

What does Wei have? Listen and circle.









B 📵 Listen again and check.

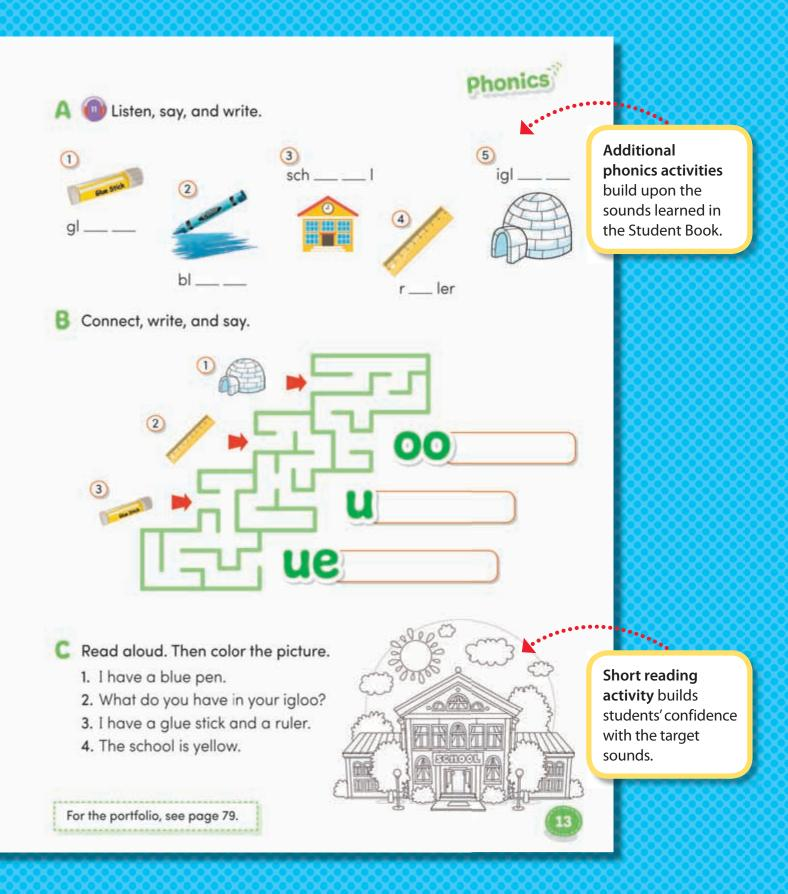
- 1. Wei uses a pen in school.
- 2. There are only computers for class.
- 3. The students use a tablet.
- 4. The students watch videos.

Yes	No	)
	-	1











unit -

#### My School Things

Look in your backpack. What do you have? Draw the items and color them.

Portfolio page at the back of the Workbook allows students to demonstrate what they have learned with a final output for the unit.

Coloring and drawing activity lets students personalize their learning.

Choose three things. Write about them.

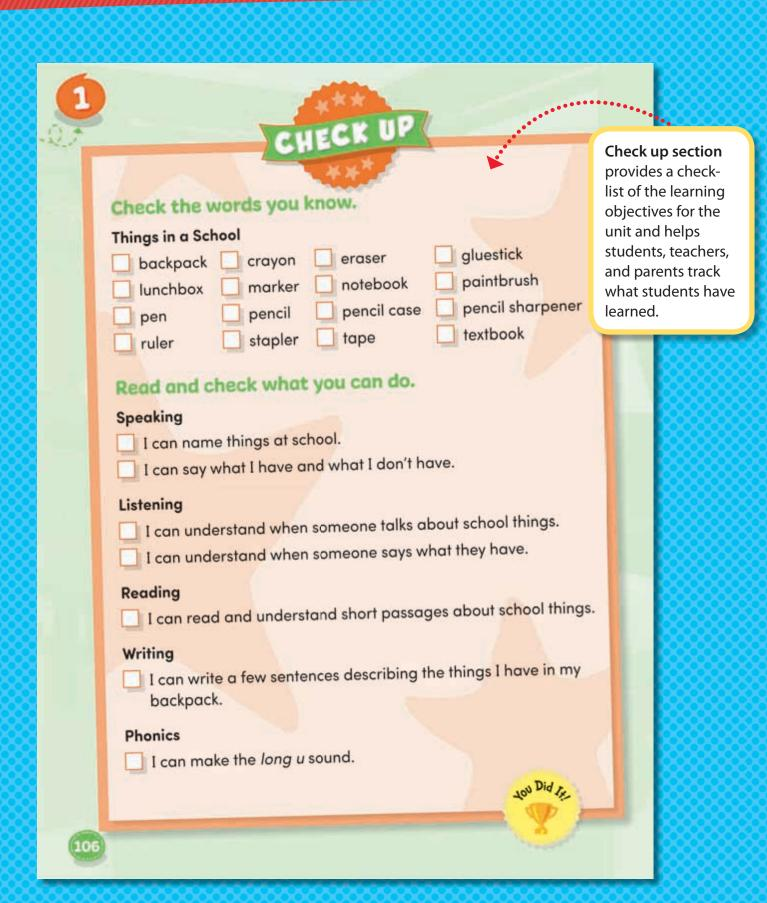
Writing framework assists students in creating complete sentences and provides lower-level learners with added confidence. In my backpack, I have \_\_\_\_\_

It is \_\_\_\_\_

I have \_\_\_\_\_\_. It is \_\_\_\_\_\_.

I have \_\_\_\_\_\_. They are \_\_\_\_\_\_.

105



# Scope and Sequence

Welcome

Characters: Steven, Clare, Alex, Brian, Emma

Colors: pink, green, blue, yellow, black, orange, red, purple

Numbers: 1 to 20

Shapes: square, circle, triangle, diamond, rectangle

Unit	Title	Learning Points	Vocabulary
1	School Things	Things for school     Saying what you have and     what you don't have	School things: backpack, crayon, eraser, glue stick, lunchbox, marker, notebook, paintbrush, pen, pencil, pencil case, pencil sharpener, ruler, stapler, tape, textbook
2	My Toys	<ul> <li>Toys and playthings</li> <li>Saying who something belongs to</li> </ul>	Toys and playthings: airplane, baseball glove, bike, blocks, board game, cards, doll, elephant, hula hoop, jump rope, kite, puzzle, rollerblades, skateboard, soccer ball, video game
3	My Classroom	<ul> <li>Things in a classroom</li> <li>Saying what color something is</li> </ul>	Classroom objects: bookcase, calendar, chair, clock, computer, cupboard, desk, drawer, drawing, easel, map, mat, poster, shelf, wastebasket, whiteboard
4	Family and Friends	<ul> <li>Members of a family</li> <li>Talking about someone's age</li> </ul>	Family members and relationships: aunt, brother, children, cousin, family, father, friend, grandfather, grandmother, grandparents, mother, neighbor, parents, sister, teacher, uncle
5	Actions	<ul> <li>Describing common actions happening at the moment</li> <li>Names of animals</li> </ul>	Actions: drink, eat, fly, jump, run, sleep, swim, walk Animals: bird, cow, fish, horse, mouse, rabbit, sheep, snake
6	Feelings	Talking about your own or others' feelings	Feelings and sensations: angry, bored, cold, excited, happy, hot, hungry, relaxed, sad, scared, sick, surprised, thirsty, tired, upset, worried
7	Daily Activities	<ul> <li>Talking about what someone is doing at the moment</li> <li>Telling where people are in a house</li> </ul>	Activities: eat, exercise, listen to music, play soccer, read, study, use the computer, watch TV  Locations around the house: backyard, bathroom, bedroom, dining room, garage, hall, kitchen, living room
8	My Face and Body	Describing how someone or something looks	<b>Body and face</b> : arm, ear, eye, face, foot, hair, hand, head, leg, mouth, nose, tooth <b>Hair</b> : curly hair, long hair, short hair, straight hair
9	People's Jobs	Saying what people do and where they work	Jobs: actor, businessman, cook, doctor, farmer, florist, pilot, police officer Workplaces: airport, farm, flower shop, hospital, office, police station, restaurant, theater